

# Hybrid™ User Guide

for Nucleus® 8 System and Nucleus® 7 System



## Contents

Introduction About this guide
Use your Hybrid system Wear your Hybrid system
Care for your Hybrid system
Troubleshoot Check the Hybrid system
Warnings For parents and carers
Other information
Materials
Equipment classification
Trademark legal statement

## Introduction

### About this guide

This guide is intended for Cochlear implant recipients and their carers, who use their Cochlear™ Nucleus® 8 system or Cochlear™ Nucleus® 7 system in Hybrid™ mode. The Cochlear Nucleus 8 system consists of the Nucleus 8 Sound Processor (model number CP1110) in Hybrid mode. The Cochlear Nucleus 7 system may consist of the Nucleus 7 Sound Processor (model number CP1000) or Cochlear Nucleus 7 SE Sound Processor (model number CP1001) or Cochlear Nucleus 7 S Sound Processor (model number CP1002) in Hybrid mode.

This guide can also be used as a reference by hearing healthcare professionals.

For more information, refer to the Nucleus 8 Sound Processor User Guide, Nucleus 7 Sound Processor User Guide, Nucleus 7 SE Sound Processor User Guide or Nucleus 7 S Sound Processor User Guide.



#### Note

- Please also refer to your Important Information document for essential advice that applies to Cochlear implant systems.
- Refer to the Warnings section for warnings relating to the use of the Hybrid system.
- · Not all products are available in all countries.

#### Symbols used in this guide



#### Note

Important information or advice.



#### Tip

Time saving hint.



#### Caution (no harm)

Special care to be taken to ensure safety and effectiveness. Could cause damage to equipment.



#### Warning (harmful)

Potential safety hazards and serious adverse reactions. Could cause harm to person.

### Hybrid system

The Nucleus 8, Nucleus 7, Nucleus 7 SE and Nucleus 7 S Hybrid systems include:

- The Cochlear Hybrid Earhook

  –replaces your normal earhook, and connects the Cochlear Hybrid Receiver to your sound processor.
- The Cochlear Hybrid Receiver—a cable with a speaker unit that fits in your ear. It has a replaceable wax filter.
- A dome–fits over the speaker unit to hold it in place and protect your ear. It is disposable and has a built-in wax filter.



#### Caution

- Your clinician will select the receiver and dome that you should use. Do not substitute any other parts.
- Your clinician will attach and remove the receiver for you. Do not attempt to do this yourself.



- 1. Hybrid Earhook
- 2. Cable
- 3. Speaker unit (under dome)
- 4. Dome
- 5. Hybrid Receiver

### Hybrid mode

When using the Nucleus Sound Processor in Hybrid mode, the hybrid system is worn in the outer ear canal of the respective ear.

In Hybrid mode, your sound processor delivers two types of sound signals:

- The usual electric signals to the cochlear implant
- Extra acoustic signals to the Hybrid system

### Intended purpose

Device	Intended purpose
Cochlear Hybrid Receiver	The Hybrid Receiver is intended to be used in combination with other devices as part of a hearing implant system to deliver amplified sound via the ear canal for recipients with residual hearing.
Cochlear Hybrid Open Dome, Cochlear Hybrid Bass Single Dome, Cochlear Hybrid Bass Double Dome	The dome is intended to be used as an accessory to the Hybrid Receiver to allow a Hybrid Receiver to fit comfortably and securely within the ear canal. The dome is also used to assist with delivering sound from the receiver.
Cochlear Hybrid Ear Lock (size 60 and 85)	The Cochlear Hybrid Ear Lock is intended to be used as an accessory to the Hybrid Receiver to assist with securing the Hybrid Receiver within the ear canal.
Cochlear Hybrid Earhook with Removal Tool	The Hybrid Earhook with removal tool is intended to be used to assist with wearing the sound processor as part of a hearing implant system.

#### Indications

#### Cochlear Hybrid Receiver

The Cochlear Hybrid Receiver is indicated for use with the Nucleus 8 Processing Unit, Nucleus 7 Processing Unit, Nucleus 7 SE Processing Unit, and Nucleus 7 S Processing Unit.

The sound processor in Hybrid mode, regardless of associated implant, is indicated for recipients with residual hearing at frequencies between 125 Hz and 2 kHz.

### Cochlear Hybrid Domes and Earhook

This section applies to the following devices (all variants, and sizes unless otherwise listed):

- Cochlear Hybrid Earhook with Removal Tool
- · Cochlear Hybrid Open Dome
- · Cochlear Hybrid Bass Single Dome
- · Cochlear Hybrid Bass Double Dome
- · Cochlear Hybrid Power Dome.

The devices listed above are indicated for use with the Cochlear Hybrid Receiver.

#### Cochlear Hybrid Ear Lock

The Cochlear Hybrid Ear Lock is indicated for use with the Cochlear Hybrid Receiver, size 60 and 85.

#### Contraindications

#### Cochlear Hybrid Receiver

The Cochlear Hybrid Receiver is not indicated for use with processing units other than those listed in the *Indications*.

The sound processor in Hybrid mode is not indicated for recipients who have no residual hearing at frequencies between 125 Hz and 2 kHz.

#### Cochlear Hybrid Domes and Earhook

The Cochlear Hybrid Domes and Earhook are not indicated for use with devices other than those listed in the *Indications*.

#### Cochlear Hybrid Ear Lock

The Cochlear Hybrid Ear Lock is not indicated for use with devices other than those listed in the *Indications*.

### Intended patient population

There are no restrictions for the intended patient population of the Nucleus 8 Sound Processor, Nucleus 7 Sound Processor, Nucleus 7 SE Sound Processor and Nucleus 7 S Sound Processor in terms of age, weight, health or other condition.

#### **Benefits**

The Nucleus 8, Nucleus 7, Nucleus 7 SE and Nucleus 7 S Sound Processors operate in conjunction with a compatible Cochlear implant system. Potential benefits of receiving a Cochlear implant system include:

- · Better understanding of speech in quiet.
- · Better understanding of speech in noise.
- · Increased satisfaction based on hearing capabilities.

#### Intended users

Intended users of the Nucleus 8, Nucleus 7, Nucleus 7 SE and Nucleus 7 S Sound Processors in Hybrid mode are:

- Recipients of a compatible Cochlear Nucleus implant.
- Carers of recipients, who carry out recipient functions as needed. Carers may include parents of paediatric recipients who are less than 12 years old, nurses or other carers of otherwise dependant recipients.
- Audiologists/clinicians.

# Use your Hybrid system

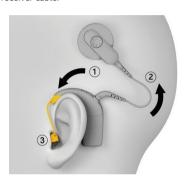
## Wear your Hybrid system



#### Caution

- Caution

  Recipients or carers should not fit the Hybrid system to the sound processor, or remove it. This should only be done by vour clinician.
  - Keep the Hybrid receiver away from the coil magnet.
  - Do not twist the receiver cable
- 1 Hold the coil in one hand and place the sound processor on your ear with the other
- 2 Place the coil on your head.



Place your dome in your ear as instructed by your clinician

### Remove the Hybrid system

When removing your coil and sound processor, remove your dome from your ear as instructed by your clinician.

## Care for your Hybrid system



#### Note

Your Nucleus 8. Nucleus 7. Nucleus 7 SE or Nucleus 7 S Hybrid system is not compatible with any parts that can be used with Freedom, CP800 Series or CP900 Series Sound Processors (e.g. domes, earmoulds, receivers or earhook).



- Handle and store the Hybrid system very carefully.
  - Do not drop the Hybrid system.

The Nucleus 8, Nucleus 7, Nucleus 7 SE or Nucleus 7 S Hybrid system provides the benefit of two wax filters:

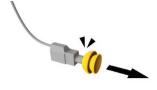
- 1. An in-built wax filter in the disposable dome.
- 2. A replaceable wax filter fitted in the receiver's speaker unit

### Every day

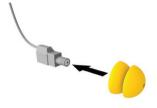
- Check all parts and any Hybrid accessories you use for dirt or moisture. Wipe the accessories with a soft dry cloth.
- Check the dome and its filter. Change the dome whenever its filter is clogged with wax, or whenever the dome is dirty, discoloured or losing shape.
- When changing the dome, also check the wax filter in the speaker unit. Change the speaker unit filter whenever it is clogged with wax or if the sound from the speaker unit does not sound normal

## Change the dome

 Pull the dome off, using your fingernails if necessary, and discard.



2. Push the new dome directly onto the speaker unit.



3. Click it securely into place.



## Change the speaker unit wax filter

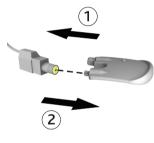


#### Caution

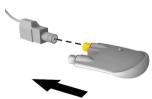
- Wax filters must always be used with the Hybrid system and replaced regularly.
  - Keep the Hybrid receiver away from the coil magnet.
- Remove a new ProWax tool from its shell. One point on the tool has a removal tool and the other point has the new filter.



 Insert the removal tool into the existing wax filter and gently move the filter from side to side and remove it from the speaker unit.



3. Push the new filter into the speaker unit.



4. Dispose of the tool and used wax filter.

# Troubleshoot

# Check the Hybrid system

Problem	Re	solution
You do not hear sound through the	1.	Change the sound processor batteries.
Hybrid system	2.	Check your dome. If there is wax buildup, change the dome. See <i>Care for your Hybrid system</i> on page 9.
	3.	Check your speaker unit wax filter. If there is wax buildup, change the filter. See <i>Care for your Hybrid system</i> on page 9.
	4.	Check that the receiver is properly connected to your sound processor.
	5.	If the problem continues, contact your clinician.
You experience discomfort when	1.	Check that your dome is properly fitted to the speaker unit.
using the Hybrid system	2.	If the problem continues, contact your clinician.

Problem	Resolution				
You hear intermittent or distorted sound, or	1.	Check that your dome is properly fitted to the speaker unit.			
sound is too soft	2.	Check that the receiver is properly connected to your sound processor.			
	3.	Check your dome. If there is wax buildup, change the dome. See <i>Care for your Hybrid system</i> on page 9.			
	4.	Check your speaker unit wax filter. If there is wax buildup, change the filter. See <i>Care for your Hybrid system</i> on page 9.			
	5.	Your receiver cable may be too long or too short. If in doubt, contact your clinician.			
	6.	Your dome may be the wrong type or the wrong size. If in doubt, contact your clinician.			
	7.	If the problem continues, contact your clinician.			
Sound is too loud	Remove the sound processor and coil f your head immediately and contact yo clinician.				

# Warnings

### For parents and carers

- Contact your clinician for advice on choosing the most suitable Hybrid system for children.
- Do not allow children to replace a Hybrid system.
- Keep all parts of the Hybrid system out of reach of children. Removable parts (e.g. domes, earlocks and wax management systems) can be lost or may be a choking or suffocation hazard.
- Carers should routinely check for signs of discomfort. See your clinician if you are concerned that the Hybrid system is not working at a comfortable sound level.



The Nucleus 8 Sound Processor, Nucleus 7 Sound Processor, Nucleus 7 SE Sound Processor and Nucleus 7 S Sound Processor, remote and related accessories (such as the Wireless Programming Pod) in Hybrid mode, are MR Unsafe.

Full MRI safety information is available at www.cochlear.com/warnings or by calling your regional Cochlear office (contact numbers available at the end of this document).

### Hybrid system

- Refit and replace domes regularly to ensure optimal fitting and retention. Consult your clinician for advice on Hybrid system misfits or signs of discomfort.
- Remove your sound processor if there is any discomfort or pain (e.g. sound level is uncomfortably loud) and inform your clinician.

If the dome is not securely attached to your Hybrid system, it could fall off in your ear canal. If this happens, see your medical practitioner.

## Other information

### Materials

- Hybrid Earhook is made from polyamide (PA) and liquid silicone rubber (LSR).
- Receiver cable outer sheathing is made from polyamide.
- Hybrid Earlock is made of Polyether block amide copolymer (PEBA).
- · Domes are made of silicone.

### Operating characteristics

Measurements according to IEC 60118-0:2015.

Nominal data. Tolerances, where applicable, according to IEC 60118-7:2005.

100 units	Hz	119 dB SPL	38 dB	52 dB	% 5.0	% 9.0	% 20	1 dB	22 dB SPL
60 85	< 200 – 2200	105 112	25 30	31 43	1.4 0.7	1.3 0.8	0.9 0.5	0 0	23 23
Nucleus 7 Hybrid receiver - speaker unit	Frequency Range	OSPL90 Peak	Reference Test Gain	Full-On Gain Peak	250 Hz @ 70dB SPL	onic 400 Hz @ 70dB SPL	Distortion 625 Hz @ 65dB SPL	ETLS * (vertical field)	Equivalent Input Noise (EIN)

units	Hz	dB SPL	dB	dB	%	%	%	dB	dB SPL
100		117	40	59	9.0	9.0	0.7	-	24
85	500	111	32	50	9.0	9.0	9.0	-	24
09	< 200 – 2200	105	27	37	1.6	1.5	1.2	-	25
Nucleus 8 Hybrid receiver - speaker unit	ğe	Peak	Gain	Peak	250 Hz @ 70dB SPL	400 Hz @ 70dB SPL	625 Hz @ 65dB SPL	field)	it Noise (EIN)
Nucleus 8 Hybi unit	Frequency Range	OSPL90	Reference Test Gain	Full-On Gain	Total	Harmonic	Distortion	ETLS * (vertical field)	Equivalent Input Noise (EIN)

### Environmental conditions

Condition	Minimum	Maximum
Storage and transport temperature	-10° C (+14° F)	+55° C (+131° F)
Storage and transport humidity	0% RH	90% RH
Operating temperature (sound processor)	+5° C (+41° F)	+40° C (+104° F)
Operating relative humidity	0% RH	90% RH
Operating pressure	700 hPa	1060 hPa

## Product components

Hybrid receiver - speaker unit	Cable sizes
60	1, 2, 3, 4
85	1, 2, 3, 4
100	1, 2, 3, 4

### Labelling symbols

The following symbols may appear on your sound processor or accessories and/or packaging:

**③** 

Refer to instruction manual

 $\begin{bmatrix} \mathbf{i} \end{bmatrix}$ 

Consult instructions for use

 $\triangle$ 

Specific warnings or precautions associated with the device, which are not otherwise found on the label

\*\*\*

Manufacturer

(

Compatible sound processors

EC REP

Authorised representative in the European

Community

UDI

Unique Device Identification

MD

Medical Device

REF

Catalogue number

SN

Serial number

LOT

Batch code

М

Date of manufacture

 $\mathbb{Z}$ 

Temperature limits

C € 0123

CE registration mark with notified body number

 $\epsilon$ 

CE registration mark



Radio compliance certification for Australia and New 7ealand

### Rx Only

By prescription



Recyclable material



Dispose of electrical components in accordance with your local regulations



Separate disposal of

Dispose of batteries separately from normal waste



Type B applied part

### **IP54**

Ingress Protection Rating

- Protected against access of solid foreign objects greater than or equal to 1.0mm diameter.
   Protected against failure from dust penetration.
- Protected against failure from splashing water.

### Electromagnetic compatibility (EMC)



#### Warning

A Portable RF communications equipment (including peripherals such as antenna cables and external antennas) should be used no closer than 30 cm (12 in.) to any part of your Nucleus 7 Sound Processor, including cables specified by the manufacturer. Otherwise, degradation of the performance of this equipment could result.

Interference may occur in the vicinity of equipment marked with the following symbol:



### Environmental protection

Your sound processor contains electronic components subject to the Directive 2002/96/EC on waste electrical and electronic equipment.

Help protect the environment by not disposing of your sound processor or batteries with your unsorted household waste. Please recycle or dispose of your sound processor according to your local regulations for electronics.

### Certification and applied standards

The CE mark with Notified Body number applies to the following accessories:

- · Cochlear Hybrid Receiver
- Cochlear Hybrid Open Dome
- · Cochlear Hybrid Bass Single Dome
- · Cochlear Hybrid Bass Double Dome.
- The CE mark applies to the following accessories:
  - Cochlear Hybrid Earhook
  - Cochlear Hybrid Earlock (all sizes).

### Serious incidents

Whilst serious incidents in relation to medical devices are rare, it is acknowledged that incidents may happen. As an organisation, Cochlear recognises the potential for harm and will respond to any reported serious incident.

#### What is a serious incident?

A 'serious incident' means any event that directly or indirectly has caused or could have caused an unexpected or unwanted event including any of the following:

- The death of a patient, user or other person
- The temporary or permanent serious deterioration of a patient's, user's or other person's state of health
- A serious public health threat.

#### Reporting a serious incident

There is no definitive list of events/incidents that constitute a serious incident, however all serious incidents should be reported to:

 Your local Cochlear office www.cochlear.com/intl/contact/global-offices

People within the European Union should also report all serious incidents to:

 Your National Competent Authority http://ec.europa.eu/growth/sectors/medical-devices/ contacts\_en

People within Australia should also report all serious incidents to:

 Therapeutic Goods Administration https://www.tga.gov.au

### Equipment classification

The sound processor is internally powered equipment Type B applied part as described in the international standard IEC 60601-1:2005/A1:2012, Medical Electrical Equipment – Part 1: General Requirements for Basic Safety and Essential Performance.

## Legal statement

The statements made in this guide are believed to be true and correct as of the date of publication. However, specifications are subject to change without notice.

© Cochlear Limited 2022

### Trademark legal notice

ACE, Advance Off-Stylet, AOS, Ardium, AutoNRT, Autosensitivity, Baha, Baha SoftWear, BCDrive, Beam, Bring Back the Beat, Button, Carina, Cochlear, 科利耳, コクレア, 코클리어, Cochlear SoftWear, Contour, コントゥア, Contour Advance, Custom Sound, DermaLock, Freedom, Hear now. And always, Hugfit, Human Design, Hybrid, Invisible Hearing, Kanso, LowPro, MET, MP3000, myCochlear, mySmartSound, NRT, Nucleus, Osia, Outcome Focused Fitting, Off-Stylet, Piezo Power, Profile, Slimline, SmartSound, Softip, SoundArc, True Wireless, the elliptical logo, Vistafix, Whisper, WindShield and Xidium are either trademarks or registered trademarks of the Cochlear group of companies.

## Hear now. And always

Cochlear Ltd (ABN 96 002 618 073)

1 University Avenue, Macquarie University, NSW 2109, Australia.

Tel: +61 2 9428 6555 Fax: +61 2 9428 6352

**Cochlear Ltd** (ABN 96 002 618 073) 14 Mars Road, Lane Cove, NSW 2066, Australia Tel: +61 2 9428 6555 Fax: +61 2 9428 6352

## ECREP Cochlear Deutschland GmbH & Co. KG Karl-Wiechert-Allee 76A, 30625

Hannover, Germany

Tel: +49 511 542 770 Fax: +49 511 542 7770

CHREP Cochlear AG EMEA Headquarters, Peter Merian-Weg 4, 4052 Basel, Switzerland Tel: +41 61 205 8204 Fax: +41 61 205 8205

Cochlear Americas 10350 Park Meadows Drive, Lone Tree, CO 80124, USA Tel: +1 303 790 9010 Fax: +1 303 792 9025

**Cochlear Canada Inc** 2500-120 Adelaide Street West, Toronto, ON M5H 1T1, Canada Tel: +1 416 972 5082 Fax: +1 416 972 5083

Cochlear Europe Ltd 6 Dashwood Lang Road, Bourne Business Park, Addlestone, Surrey KT15 2HJ, United Kingdom Tel: +44 1932 26 3400 Fax: +44 1932 26 3426

Cochlear Benelux NV Schaliënhoevedreef 20 i, B-2800 Mechelen, Belgium Tel: +32 15 79 55 11 Fax: +32 15 79 55 70

Cochlear France S.A.S. 135 Route de Saint-Simon, 31035 Toulouse, France Tel: +33 5 34 63 85 85 (International) or 0805 200 016 (National) Fax: +33 5 34 63 85 80

Cochlear Italia S.r.l. Via Trattati Comunitari Europei 1957-2007 n.17, 40127 Bologna (BO), Italy

Tel: +39 051 601 53 11 Fax: +39 051 39 20 62 T

Cochlear Nordic AB Konstruktionsvägen 14, 435 33 Mölnlycke, Sweden Tel +46 31 335 14 61 Fax +46 31 335 14 60

www.cochlear.com

#### Cochlear Tıbbi Cihazlar ve Sağlık

Hizmetleri Ltd. Şti. Çubuklu Mah. Boğaziçi Cad., Boğaziçi Plaza No: 6/1, Kavacık, TR-34805 Beykoz-Istanbul, Turkey Tel: +90 216 538 5900 Fax: +90 216 538 5919

Cochlear (HK) Limited Room 1404-1406, 14/F, Leighton Centre, 77 Leighton Road, Causeway Bay, Hong Kong Tel: +852 2530 5773 Fax: +852 2530 5183

Cochlear Korea Ltd 2nd Floor, Yongsan Centreville Asterium, 25, Hangang-daero 30 gil, Yongsan-gu, Seoul, Korea (04386) Tel: +82 2 533 4450 Fax: +82 2 533 8408

Cochlear Medical Device (Beijing) Co., Ltd Unit 2608-2617, 26th Floor, No.9 Building, No.91 Jianguo Road, Chaoyang District, Beijing 100022, P.R. China Tei: +86 10 5909 7800 Fax: +86 10 5909 7900

Cochlear Medical Device Company India Pvt. Ltd Ground Floor, Platina Building, Plot

No C-59, G-Block, Bandra Kurla Complex, Bandra (E), Mumbai – 400 051, India Tel: +91 22 6112 1111 Fax: +91 22 6112 1100

株式会社日本コクレア(Nihon Cochlear Co Ltd) 〒113-0033 東京都文京区本郷 2-3-7 お茶の水元町ビル Tel: +81 3 3817 0245

Cochlear Middle East FZ-LLC Dubai Healthcare City, Al Razi Building 64, Block A, Ground Floor, Offices IR1 and IR2, Dubai, United Arab Emirates Tel: +971 4 818 4400 Fax: +971 4 361 8925

Cochlear Latinoamérica S.A. International Business Park, Building 3835, Office 403, Panama Pacífico, Panama Tel: +507 830 6220 Fax: +507 830 6218

Cochlear NZ Limited Level 4, Takapuna Towers, 19-21 Como St, Takapuna, Auckland 0622, New Zealand Tel: + 64 9 914 1983 Fax: 0800 886 036

